

$\mathsf{Vertiv}^\mathsf{TM} \ \mathsf{Liebert}^\mathsf{@} \ \mathsf{CRV4}$

12 kW to 66 kW

4th Generation Row-Cooling with Elevated Performance





Designed to Enhance Data Center Cooling Performance

The Vertiv[™] Liebert[®] CRV4 thermal management solution is a row-based solution designed to provide maximum cooling in a compact footprint. This solution provides the highest efficiency and availability by removing heated air from the data center hot aisle and using it to return cooled air to the servers (cold aisle).

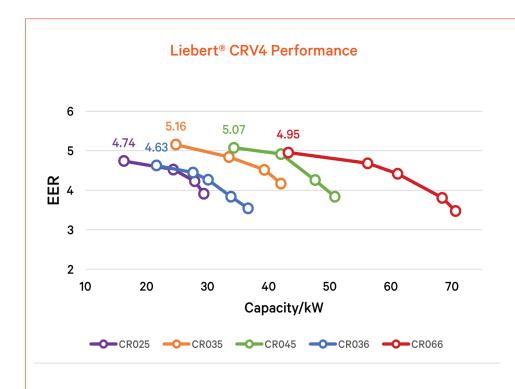
The Liebert CRV4 includes all of the critical functions fundamental to cooling units such as humidification, dehumidification, re-heating, air filtration, condensation management, temperature and humidity control, alarm functions, and data communications.

A stand-alone, direct expansion system with variable capacity, available in both 300 mm (12, 25, and 36 kW) and 600 mm (35, 45, and 66 kW) versions, complete with the roof or wall-mounted condenser. The Liebert CRV4 series enhances capacity range as well as offers superior performance over all the available row cooling solutions in the marketplace.

It is ideally suited for rack-level cooling, specifically designed for high return air temperatures. The Liebert CRV4 optimizes air distribution and maximizes efficiency, delivering both cost and economical operation.

The graphical representation below shows ultra efficiency by Liebert CRV4 at different load conditions.

Liebert® CRV4 Unit



Liebert® CRV4: Achieving one of the best EER credentials in market

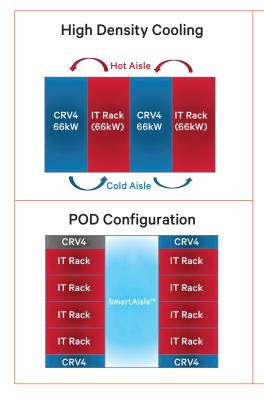
This capacity vs EER (without condenser power) graph is drafted considering indoor return air temperature at 37 °C DBT and relative humidyty of 24 %, while condensing temperature is 45 °C. It is seen that during partial load, the EER value is maximum for any model and energy efficiency is much better than the legacy series and any other available solution in the market.

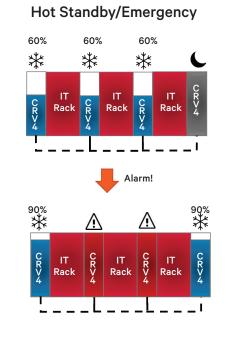


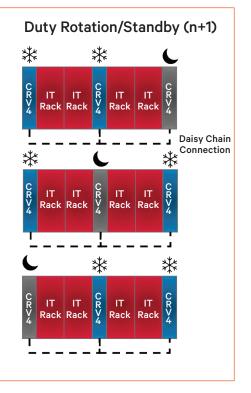


- Suitable for small computer rooms to large data centers
- Suitable for high-density heat loads (>8 kW/rack)
- Able to provide cooling with or without a raised floor
- Thermal Group Control for up to 32 units

Liebert® CRV4: Configuration







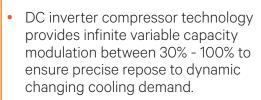
Industry-leading featu



Evaporator Coil Design

 The finned tube evaporator with high heat dissipation efficiency is used. R&D has produced evaporator designs with increased efficiency by ensuring that the refrigerant is distributed evenly in each loop.






- Improved reliability by reducing compressor cycling and component wear.
- Environment-friendly R410A refrigerant.









Flexible Operations

- Variable capacity for different loading
- Air volume quantity can be varied as per load density



Diversified Allocation

- Best suited for >8 kW/Rack load
- High heat density application with hot/cold aisle row cooling

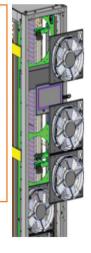


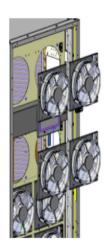
res, all in one solution



Flexible Fan Operation

- The EC fan speed is automatically regulated by the Liebert CRV4 smart controller.
- High-efficiency EC fans save energy and its hot-swappable design allows replacement while the unit is running.





Electronic Expansion Valve (EEV)

- Allows for integrated and optimal variable capacity control.
- Maintain constant superheat & dehumidification assistance.



l Features



Dual Power







Lower Operational Cost

- High return temp design leads to more energy saving
- Small footprint releases space for IT equipment



High Reliability

- High-degree precision controls by smart controller
- Better longevity

Liebert® CRV4 Smart Controller, A Drive to the Highest Efficiency Levels

- 7" large touch screen color display with HMI version.
- Advanced control algorithms allow the airflow and cooling to be modulated independently.
- Multiple control modes (six) for fan and compressor.
- Built-in RS485 interface for Modbus, optional SNMP and TCP/IP interface.



Intelligent Thermal Controls for Smarter Management

Make smarter decisions in your critical infrastructure space with integrated intelligent controls for ease of management. The Liebert® CRV4 is equipped with Intelligent Controls and the Liebert® RDU, allowing users to easily manage multiple units and even 3rd party units across different (up to 32 units).

Via Liebert® RDU

Rotation Control

Cascade Control

Alarm Standby Control Unified Control

Remote Sensor Control



Note: $Vertiv^{\mathsf{TM}}$ Liebert® RDU to be purchased separately.

- Management of environmental conditions i.e. temperature and humidity, leak, smoke, thermal group control, and digital inputs and outputs.
- Monitoring infrastructure and alarm management: Cooling unit, UPS, gensets, etc.
- Equipped with a built-in web server, eliminating the need for additional software installation.
- Ability to network with other perimeter units, including other 3rd party cooling units.

Rotation Alarm Standby Control Control

Via Daisy Chain



- **Row Cooling Row Cooling Row Cooling Row Cooling**
- Up to 16 units can be configured in a team to rotate based on day and time.
- Units that are idle but ready become active in the event of an alarm condition in one of the operating units or based on a rotation schedule.



Technical Specifications

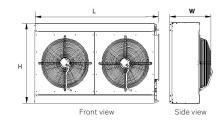
| Model | Liebert® CR012 | Liebert® CR025 | Liebert® CR036 | Liebert® CR035 | Liebert® CR045 | Liebert® CR066 |
|------------------------------------|-------------------------------------|-------------------|-------------------|-------------------|-------------------|-------------------|
| Cooling Mode ^[1] | Air-cooled | Air-cooled | Air-cooled | Air-cooled | Air-cooled | Air-cooled |
| Total capacity (kW) ^[2] | 13.9 | 28.8 | 35.2 | 40.9 | 47.5 | 64.6 |
| Reheat (kW) | 2 | 3 | 3 | 6 | 6 | 6 |
| Humidifier (kg/h) | - | 1.5 | 1.5 | 1.5 | 1.5 | 1.5 |
| FLA (A) | 19.1 | 22.7 | 32.1 | 36.9 | 44.3 | 51 |
| Electrical Power | 380 V to 415 V/3 Ph/50 Hz and 60 Hz | | | | | |
| Net weight (kg) | 215 | 235 | 260 | 320 | 335 | 360 |
| Dimension (H x W x D) (mm) | 2000 x 300 x 1100 | 2000 x 300 x 1100 | 2000 x 300 x 1100 | 2000 x 600 x 1100 | 2000 x 600 x 1100 | 2000 x 600 x 1100 |

Vertiv[™] Liebert[®] CRV4 Condenser Configuration

Vertiv™ Liebert® LSF Condenser (LxWxH)

| Model | | 35 ℃ | 40 °C | 45 ℃ |
|---------------------|-------|--------------------------|--------------------------|--------------------------|
| Vertiv™ Liebert® | CR012 | LSF12-R3 (787x352x1240) | LSF12-R3 (787x352x1240) | LSF12-R3 (787x352x1240) |
| | CR025 | LSF38-R3 (1384x695x990) | LSF42-R3 (1584x695x1273) | LSF52-R3 (1584x695x1273) |
| | CR035 | LSF42-R3 (1584x695x1273) | LSF52-R3 (1584x695x1273) | LSF76-R3 (2384x695x1273) |
| | CR036 | LSF42-R3 (1584x695x1273) | LSF52-R3 (1584x695x1273) | LSF70-R3 (2384x695x1273) |
| | CR045 | LSF52-R3 (1584x695x1273) | LSF76-R3 (2384x695x1273) | LSF85-R3 (2384x695x1273) |
| | CR066 | LSF76-R3 (2384x695x1273) | LSF85-R3 (2384x695x1273) | LSF85-R3 (2384x695x1273) |





Vertiv™ Liebert® LVC Condenser

*Each Liebert LVC must pair with 2 identical Liebert CRV (LxWxH)

| Model | | 35 °C | 40 °C | 45 °C |
|---------------------|-----------|-------------------------|-------------------------|-------------------------|
| Vertiv™ Liebert® | CR012 | / | / | / |
| | 2 x CR025 | / | LVC088 (2330x1100x1709) | LVC106 (2330x1100x1709) |
| | 2 x CR035 | LVC088 (2330x1100x1709) | LVC106 (2330x1100x1709) | LVC152 (2330x1250x2222) |
| | 2 x CR036 | LVC088 (2330x1100x1709) | LVC106 (2330x1100x1709) | LVC140 (2330x1250x2222) |
| | 2 x CR045 | LVC106 (2330x1100x1709) | LVC152 (2330x1250x2222) | LVC170 (2330x1250x2222) |
| | 2 x CR066 | LVC152 (2330x1250x2222) | LVC170 (2330x1250x2222) | LVC170 (2330x1250x2222) |





Liebert® LVC™ Unit

Note:

- 1. Water Cooled option is available, please contact Vertiv local representative for more info.
- 2. Performance based on 37 °C return air temperature, 24% relative humidity, and 45 °C condensing temperature.



Vertiv.com

© 2023 Vertiv Group Corp. All rights reserved. Vertiv[™] and the Vertiv logo are trademarks or registered trademarks of Vertiv Group Corp. All other names and logos referred to are trade names, trademarks or registered trademarks of their respective owners. While every precaution has been taken to ensure accuracy and completeness here, Vertiv Group Corp. assumes no responsibility, and disclaims all liability, for damages resulting from use of this information or for any errors or omissions..